



Suomi NPP ATMS CalVal Overview

Fuzhong Weng, ATMS SDR Team Lead

Presented at Suomi NPP SDR Science and Product Review NOAA Center for Weather and Climate Prediction (NCWCP) 5830 University Research Park, College Park, Maryland December 18-20, 2013








- ATMS SDR Team Membership
- Findings from 2012 Provisional Review
- CalVal Activities & Results since Provisional Review
- Discrepancy Report (DR) Status at IDPS
- Justifications for ATMS SDR at Validated Maturity Level
- Path forward
- Summary





| PI Name | Organization | Team Members | Primary Role and Responsibility |
|-----------------------------|--------------|------------------|--|
| Fuzhong Weng/Ninghai Sun | NOAA | T. Yang, M. Tian | Budget, Coordination, TVAC analysis, SDR sciences & algorithm, SRF, Long-term monitoring |
| Lin Lin | STAR/JCSDA | Y. Chen | SRF analysis, LBLRTM, bias characterization, coordination with NWP users |
| Edward Kim | NASA | J. Lyu | NASA ATMS instrument scientist, TVAC data, instrument anomaly investigation |
| William Blackwell | MIT/LL | V. Leslie | Support NPP/J1 Calval, SDR sciences, PCT/LUT, prelaunch TVAC data analysis |
| Xiaolei Zou | NGI/FSU | Z. Qin, Y. Ma | Striping analysis and mitigation, cross calibration |
| Kent Anderson | NGES | M. Landrum | NGES ATMS instrument engineer |
| Degui Gu | NGAS | A. Foo | Algorithm test and integration for IDPS operations |
| Wael Ibrahim | Raytheon | | IDPS operations |
| Kris Robinson | USU/SDL | | ATMS geolocation error characterization |

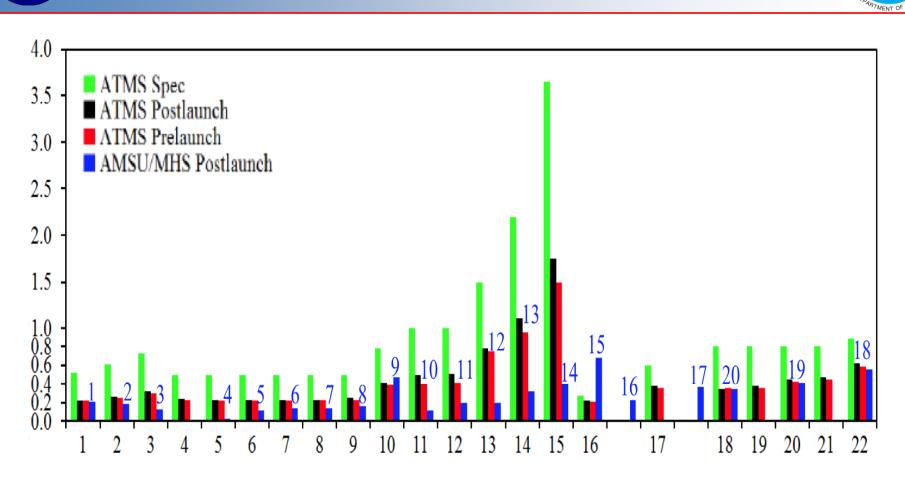




- ATMS has a stable instrument performance and calibration
- All the channels have noises much lower than specification
- ATMS processing coefficient table (PCT) were updated with nominal values
- Geolocation errors for all the channels are quantified and are smaller than specification
- On-orbit absolute calibration was explored using GPS RO data, LBLRTM and ATMS SRF. The biases at the upper-air sounding channels are characterized
- Remap SDR (RSDR) coefficients were optimally set and RSDR biases are assessed
- ATMS scan bias correction was not optimally updated (TDR = SDR)
- ATMS striping in O-B is shown at upper-air sounding channels



ATMS Channel Noise Characterization



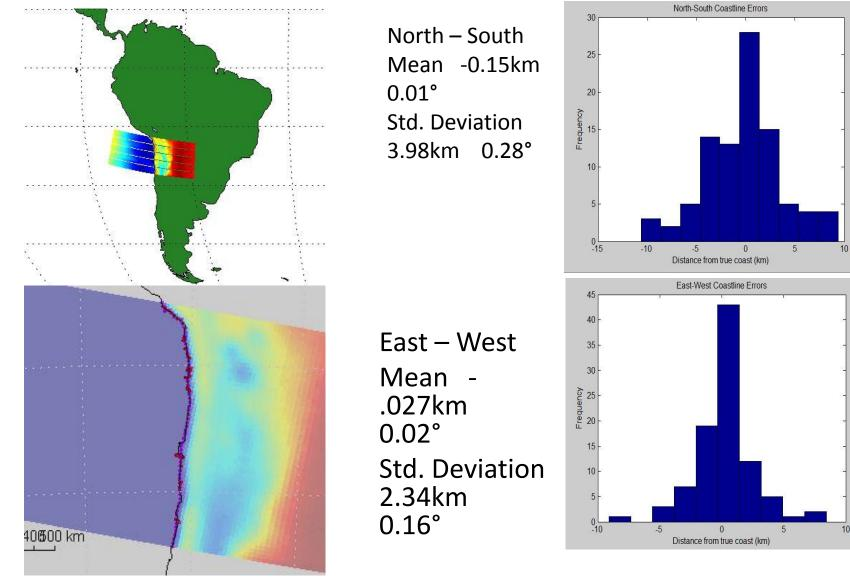
All Channels are within Specifications (Weng et al., 2012, JGR)

ND ATMOSP



ATMS Geolocation Verification





JPSS DPA Program Planning

Slide courtesy of SDL

6



80

60

40

20

0

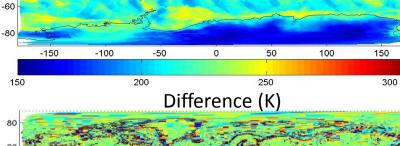
-20

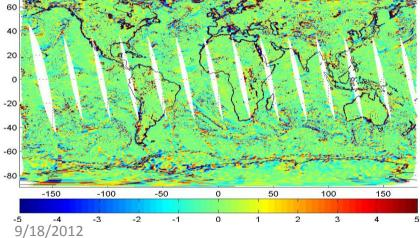
-40

ATMS Remap SDR Evaluation

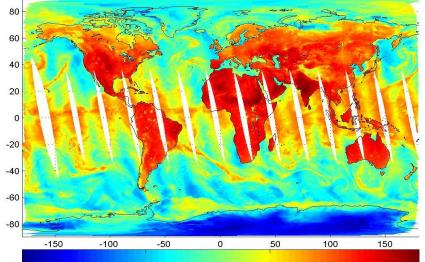


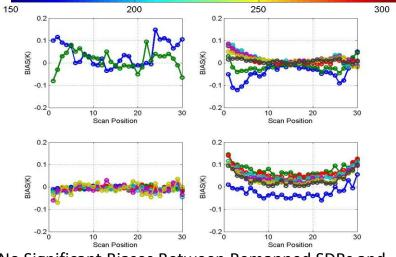
IDPS Remap SDR (CH 16)





Collocated ATMS SDR (CH 16)





No Significant Biases Between Remapped SDRs and Collocated ATMS SDRs

Slide courtesy of NGAS



ATMS Calibration Accuracy Assessment Using GPS RO



• Time period of data search:

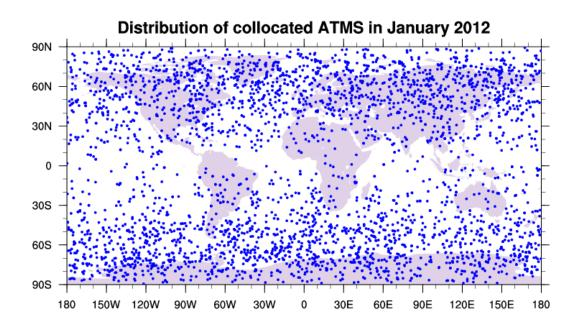
January, 2012

• Collocation of ATMS and COSMIC data:

Time difference < 0.5 hour

Spatial distance < 30 km

(GPS geolocation at 10km altitude is used for spatial collocation)



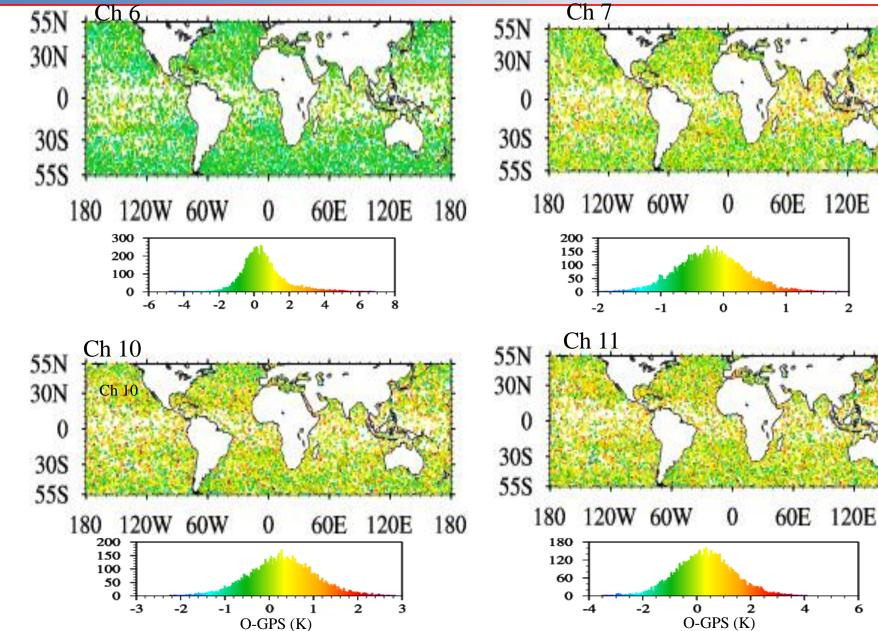
3056 collocated measurements



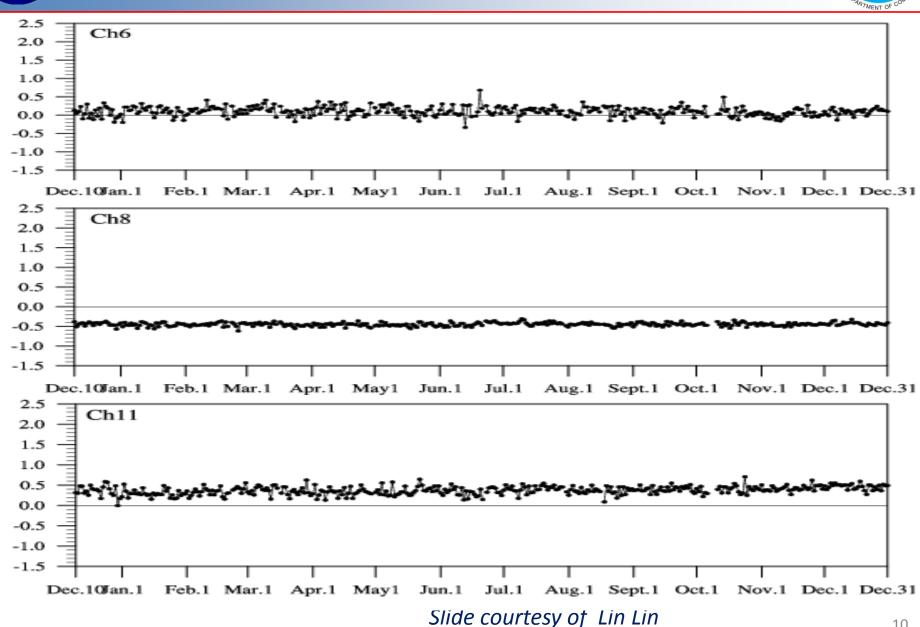


ATMS Bias Obs (TDR) - GPS Simulated



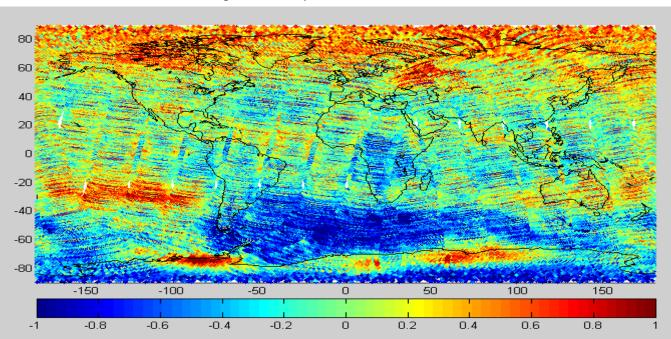


ATMS Bias Obs - Sim (GPS RO)





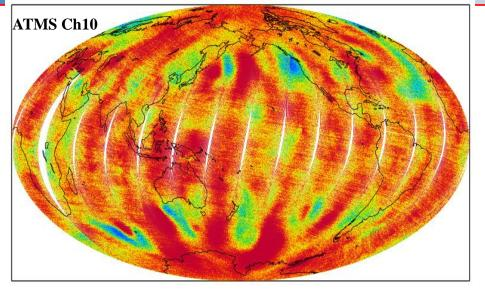
- Striping is caused by ATMS SDR calibration noise, specifically the noise in the warm counts. Contributions to the overall calibration noise from cold counts and PRT readings are much smaller
- The level of the striping noise is insignificant and well within ATMS SDR noise spec level




ATMS Brightness Temperature Difference: Simulated – Observed

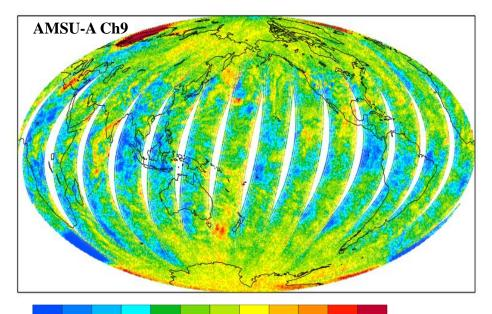


ATMS and AMSU-A O-B



Global O-B Distributions on February 24, 2012





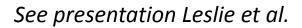


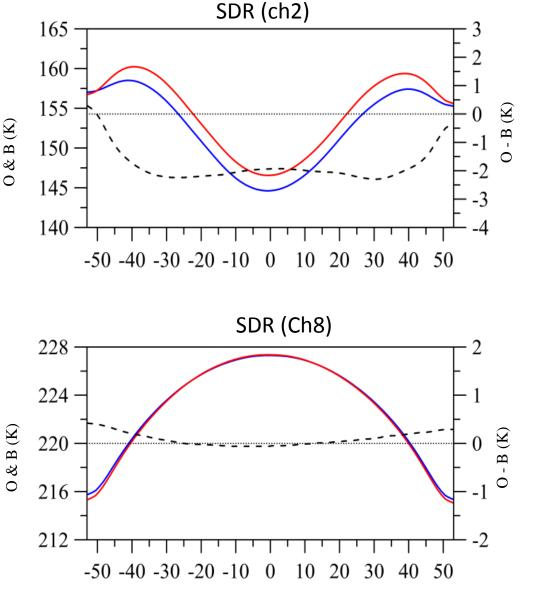
- THORN OF COMPACT
- ATMS quality flags are all thoroughly checked and updated in the MX8.1
- A full conversion from TDR to SDR is developed and implemented into IDPS system (*see Leslie's presentation*)
- TDR striping in temperature sounding channels is fully analyzed and the mitigation algorithm is being tested for IDPS implementation (see Gu's Presentation)
- Biases between ATMS and AMSU-A are fully characterized through SNO and double difference technique (*See Zou's presentation*)
- Lunar intrusion flag is checked and lunar contamination on TDR is corrected (see Yang's presentation)
- ATMS error budget analysis report is completed (*see ATMS error budget document*)
- Seven peer-reviewed articles are published in AGU, IEEE and AO etc.





- Activities
 - A conversion theory was developed and tested with ATMS data
 - ATMS PCT/LUT were updated to characterize the slope and intercept
 - SDR angular dependent biases are assessed using ECMWF and CRTM simulations
 - ATMS antenna emission is investigated and a model for quantifying the emission on SDR products is being developed
- Results
 - ATMS SDR products have small bias for most of channels
 - ATMS SDR at WG bands are only corrected with intercept due to an uncertainty in its antenna gain efficiency

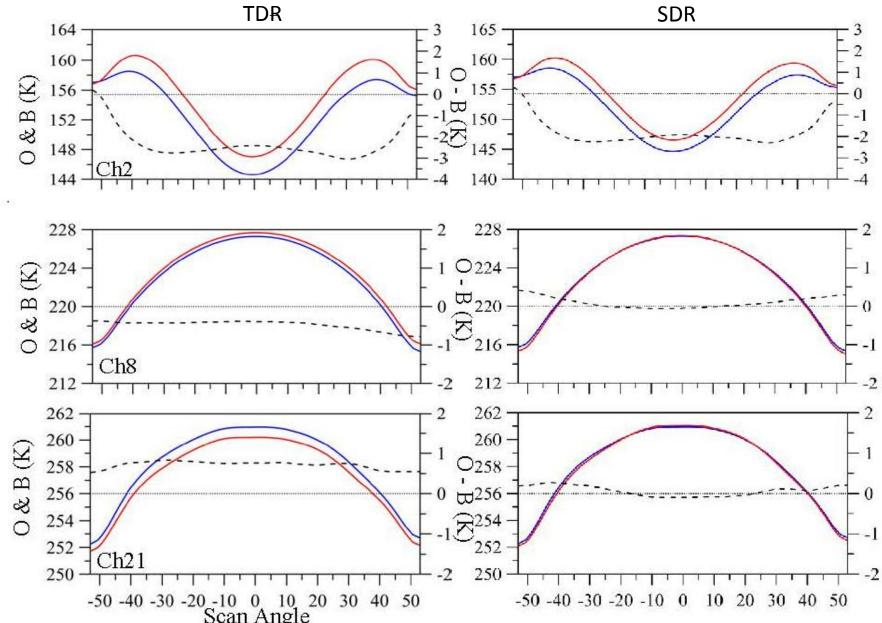






ATMS TDR-to-SDR Conversion Algorithm (2/2)







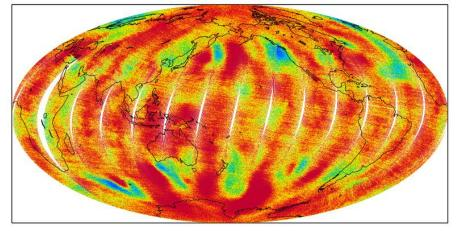
ATMS Striping Noise Investigation



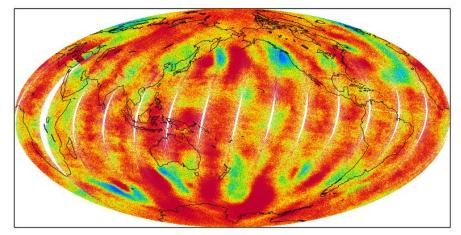
• Activities

- Re-analyzed TVAC and Pitch-over maneuver data to characterize striping noise and to determine the root cause
- Applied various signal processing techniques (PCA, EMD, FFT) to isolate striping noise in operational data
- Developed a striping index to quantify the magnitude and significance of residual striping noise
- Optimized calibration filters to minimize residual striping noise in operational TDR/SDR data products

O (IDPS) – B (Ch 10)



O (New) – B (Ch 10)



-1.2 -1.0 -0.8 -0.6 -0.4 -0.2 0.0 0.2 0.4 0.6 0.8

Results

- Striping noises are believed to be caused by white noise and flicker noise in the RF path
- Optimized calibration filters are applied to effectively reduce down-track variances (striping) by ~60% for all channels
- Residual striping is estimated to be at 5-15% of the NEdT level for the K/Ka/V bands, and 20-25% for the W/G bands

See presentation Gu et al.

Microwave Radiometry Striping Noise

SNPP ATMS Ch 22

Striping noises are found in ATMS, MHS, and AMSU-B. The magnitudes of ATMS temperature and water vapor sounding channels are about ± 0.3 K and ± 1.0 K, respectively NOAA-18 MHS Ch3 NOAA-16 AMSU-B Ch3 Κ -1.0 -0.8 -0.6 -0.4 -0.2 0.0 0.2 0.4 0.6 0.8 1.0 See Qin et al., 2013 JGR



ATMS Lunar Intrusion Correction Algorithm



Activities

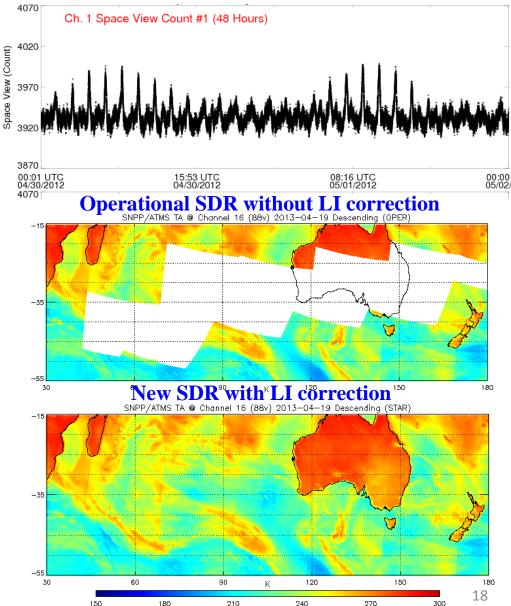
- ATMS RDR dataset was re-processed on G-ADA using the latest ATMS SDR algorithm code and PCT to evaluate lunar intrusion (LI) detection and correction performance
- The potential impact of current TDR with LI on NWP model was evaluated in GSI
- New metrics and physical model was developed for LI identification and correction
- Different approaches for LI correction was compared and tested in offline calibration system as well as in G-ADA, optimal algorithm was selected and implemented in current operational calibration system

Results

- Lunar intrusion was accurately identified and correctly flagged in SDR datasets
- Data gap was removed after LI correction, residual correction error is below the instrument noise
- New scheme for LI detection and correction was developed for future improvement of current IDPS

See presentation Yang et al.









Activities

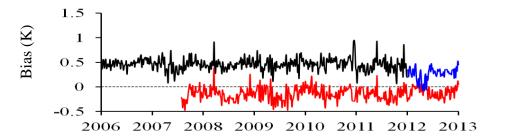
- ATMS channel 1 to 16 are remapped to AMSU-A resolution
- NOAA-15, NOAA-18 and SNPP are collocated through simultaneous nadir overpassing (SNO)
- Intersensor biases are derived from SNO locations

Results

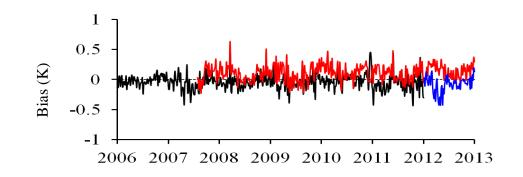
- SNO biases between NOAA-18 and SNPP are less than 1.0K
- After SNO correction, the observations among N15 AMSU-A, N18 AMSU-A and ATMS are more consistent for the selected two small regions

Before SNO Correction

AMSU-A (ATMS) channel 10 (11)



After SNO Correction



-NOAA-15 - NOAA-18 - MetOp-A - NOAA-18 - SNPP - NOAA-18

See Zou and Yang, 2013, J. Atmos. & Oceans Tech (submitted)



ICVS-LTM for ATMS



Activities

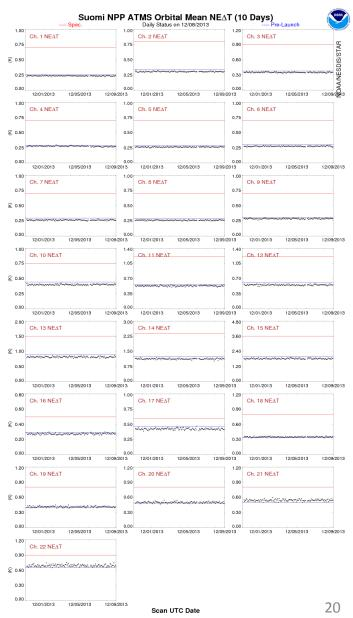
- Add daily ATMS instrument status and performance monitoring
- Add scan drive main motor current and scan angle monitoring
- Add SDR quality flag global distribution and time series monitoring
- Update ATMS SDR (O-B) bias monitoring
- Update ATMS LTM web pages

Results

- ATMS instrument channel sensitivity (NEΔT) meet specification since launch
- ATMS SDR channel calibration accuracy meet specification since launch
- ATMS scan drive main motor current anomaly (within engineering red line) leads to variation in scan angle (space view, hot load view, and earth scene)

Future Plan

- Reprocess ATMS RDR/TDR/SDR data to produce daily LTM plots
- Produce monthly updated SDR bias trending monitoring using GPS-RO for sounding channels
- Reprocess NWP simulations to produce oceanic clear-sky FOV bias trending monitoring for surface sensitive and water vapor sounding channels
- Improve automatic instrument/data quality anomaly notification function





ATMS DR Status



| Number | Status | Title |
|-------------|----------------|---|
| ADR00007478 | New submission | ATMS Maneuver Flag incorrectly set in Mx 7.2 |
| ADR00007456 | Analysis | ATMS Striping Index |
| ADR00007455 | Analysis | RDR flags in SDR |
| ADR00007454 | Analysis | Land/water tag in SDR |
| ADR00007425 | Analysis | Correct ATMS TDR for finite reflector emissivity |
| ADR00007337 | Prepare CCR | Bug fix in ATMS SDR space view lunar calibration |
| ADR00007263 | Analysis | ATMS IDPS Operational code should be corrected to match the OAD |
| ADR00007242 | Analysis | JPSS-1 Algorithm Improvements: Recommended: ATMS SDR |
| ADR00007136 | Analysis | ATMS scan profile software change prep |
| ADR00007129 | Closed | Pad byte size correction for ATMS-SDR-CC-Int.xml |
| ADR00005015 | Closed | RTN Sev2 PCR ATMS Remap Maneuver |
| ADR00004954 | Closed | ATMS SDR team evaluation of two orbits of Mx6.3 data |
| ADR00004910 | Closed | Telemetry on ICVS showing discontinuities |
| ADR00004847 | Closed | ATMS-SDR-CC Side-B update |



ATMS DR Status



| Number | Status | Title |
|-------------|----------|---|
| ADR00004837 | Closed | ATMS stand-alone remapped SDR in error |
| ADR00004813 | Analysis | ATMS calibration striping investigation |
| ADR00004811 | Closed | Turn on PRT consistency check |
| ADR00004806 | Closed | Scan bias & Beam eff. |
| ADR00004741 | Closed | ATMS-SDR-CC PCT Update |
| ADR00004730 | Closed | QF Correction Part 2 |
| ADR00004729 | Closed | ATMS SDR should not process fill packets |
| ADR00004687 | Closed | New ATMS SDR/TDR DQN |
| ADR00004642 | Closed | Geo Discrepancy between G-ADA and IDPS Ops |
| ADR00004601 | Closed | ATMS RDR non-readable Packet |
| ADR00004593 | Closed | Operations wants working DQN's for Provisional Status |
| ADR00004566 | Closed | ATMS SDR Duplicate/Fill Granules |
| ADR00004561 | Closed | QF1-QF9 Trigger Verification |
| ADR00004521 | Closed | Maneuver Flag |





- Presentations given in this review meeting
 - Weng : ATMS CalVal Task Overview
 - Leslie et al.: ATMS TDR to SDR Conversion Algorithm
 - Gu et al: ATMS striping analysis
 - Zou et al.: ATMS Cross Calibration
 - Yang et al.: ATMS Lunar Correction
 - Sun et al: ATMS Data Quality Monitoring
- ATMS SDR User's Guide version 1.0
- Revised ATMS SDR ATBD



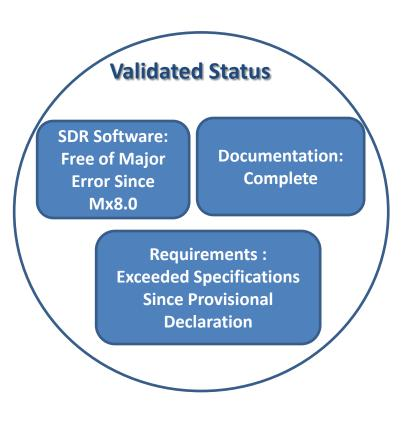


- ATMS CalVal Results Summarized in peer review papers
- Weng, F., X. Zou, X. Wang, S. Yang, M. Goldberg, 2012: Introduction to Suomi NPP ATMS for NWP and Tropical Cyclone Applications, *J. Geophys. Res. Atmos*, doi:10.1029/2012JD018144
- Weng, F., X. Zou, M. Tian, W.J. Blackwell, N. Sun, H. Yang, X. Wang, L. Lin, and K. Anderson, 2013, Calibration of Suomi National Polar-Orbiting Partnership (NPP) Advanced Technology Microwave Sounder (ATMS), J. Geophys. Res. Atmos., 118, 1–14, doi:10.1002/jgrd.50840
- Qin, X. Zou, and F. Weng, 2013: Analysis of ATMS Striping Noise from its Earth Scene Observations
 Using PCA and EEMD Techniques, J. Geophys. Res. Atmos., 118, doi:10.1002/2013JD020399
- Weng, F., H. Yang, and X. Zou, 2012: On Convertibility from Antenna to Sensor Brightness Temperature for Advanced Technology Microwave Sounder (ATMS), *IEEE Geosci. Remote. Sens. Letter*, 10.1109/LGRS.2012.2223193
- Weng, F. and X. Zou, 2013: Errors from Rayleigh–Jeans Approximation in Satellite Microwave Radiometer Calibration System, *Appl. Optics*, 12, 505-508.
- Zou, X., F. Weng, B. Zhang, L, Lin, Z. Qin, and V. Tallaparada :2013: Impacts of assimilation of ATMS data in HWRF on track and intensity forecasts of 2012 four landfall hurricanes, *J. Gephys. Res. Atmos*, **118**, 1-19, doi:10.1002/2013JD020405
- Bormann, N., A. Fouiloux and W. Bell, 2013: Evaluation and assimilation of ATMS data in the ECMWF system, *J. Gephys. Res. Atmos*, **118**, doi:10.1002/2013JD020325

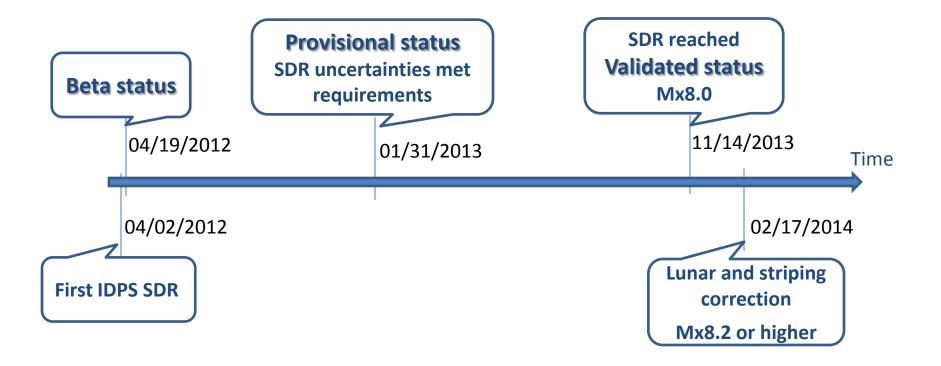




- Requirements
 - Instrument & SDR performances exceeded requirements since Provisional status declaration 1/31/2013
- SDR software
 - Stable & free of errors since 11/14/2013 (Mx8.0)
- Documentation
 - 6 presentations in this meeting
 - 7 Journal papers
 - SDR ATBD (revised)
 - SDR user guide (new)
 - SDR error budgets







ND ATMOSPA NOAA

PARTMENT OF





- IDPS
 - SDRs produced by IDPS with versions up to Mx8.0
 - Calibration PCT/LUT: Updated with beam efficiency and scan bias correction
 - Lunar correction DR was submitted and will be in Mx8.2 or high version
 - Striping correction DR was submitted and will be implemented in MX8.2 or high
- ARTS (ATMS Radiance Transformation System)
 - Use for reprocessing ATMS in radiance
 - Replace the current IDPS processing for J1 and J2 mission





- Suomi NPP
 - Refine ATMS scan bias corrections for TDR to SDR conversion with better characterization of xpol spill-over, W/G band slope (note intercept has been updated)
 - Develop ATMS radiometric calibration in full radiance to make the SDR data consistent with NOAA heritage AMSU-A/MHS
 - Refine striping mitigation algorithm for WG bands
- JPSS -1 and -2
 - Support of and participation in pre-launch testing, instrument characterization and calibration data development
 - Software update/improvement (implementations of new calibration algorithms, full resolution SDR and computation efficiency schemes), delivering the SDR code in January 2015.
 - Work with NGES to better characterize ATMS antenna (side-lobe, xpol spill-over, polarization twist angle) for J1/J2 mission
 - A comprehensive test data set derived from SNPP and J1 TVAC tests for J1 algorithm and software development and test
 - Support J1 and J2 waiver studies





- ATMS TDR/SDR data has reached a validated maturity *level* (*definition: on-orbit performance is characterized and calibration parameters are adjusted accordingly. The data is ready for use by the operational center and scientific publications*)
- ATMS SDR team made following major calval accomplishments:
 - STAR team also did an independent data on SNPP ATMS TVAC data and we can reproduce all the pre-launch results (e.g. calibration accuracy, calibration nonlinearity, noise)
 - On-orbit NEDT is well characterized and meets specification
 - Bias (accuracy) is well characterized
 - All the important quality flags are checked and updated
 - Calibration coefficients from TDR to SDR are updated
 - Lunar intrusion correction is tested and DR is submitted
 - ATMS and AMSU-A inter-sensor biases are well characterized and ATMS TDR data are now within AMSU-A family
 - STAR ICVS can provide long-term monitoring of ATMS instruments
 - All the calval sciences have been published through peer-reviewed process